

systems.

# Mitigation Measures

Intended for health workers and all personnel managing medical oxygen

## Prepare Actions $\boldsymbol{\mathcal{V}}$

DO REGULAR EQUIPMENT CHECKS

 Check regularly the fire extinguisher and all the detection and alarm

## **Response Actions**

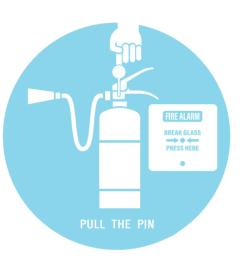
#### SOUND ALARM AND CALL FIRE BRIGADE

 Have easy access to emergency contact numbers and fire alarms.



#### TRAIN AND CERTIFY ON FIRE DETECTION, ALARM SYSTEMS AND EXTINGUISHER SKILLS

 Staff should know how to activate the alarm and where the safety equipment is located. Do staff training on extinguisher types and use.



### **ACTIVATE EVACUATION PLAN**

 Prioritize evacuation with those who are most exposed to danger.



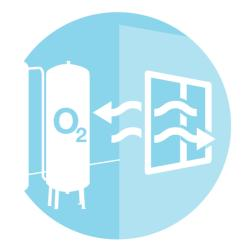
#### KNOW THE FACILITY EMERGENCY BRIGADE PROCEDURES AND EVACUATION PLAN

- Know the patient triage classification for evacuation process.
- Learn and practice evacuation processes considering the different types of medical gases.

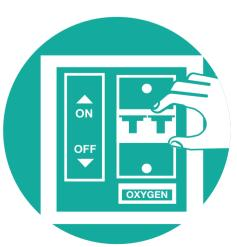


#### KEEP OXYGEN SUPPLY AND USE AREAS CLEAN AND VENTILATED

 Ensure that clinical use spaces and all surrounding areas of the oxygen sources (e.g., PSA, bulk tank) are kept clean and well ventilated.



TURN OFF ELECTRICAL SUPPLY LINKED TO – OR CLOSE TO – THE OXYGEN SYSTEMS





HEALTH EMERGENCIES programme

© World Health Organization 2023. Some rights reserved. This work is available under the CC BY-NC-SA 3.0 IGO licence. WHO/2019-nCoV/Clinical/Oxygen/Poster\_A/2023.1.